Balan	ce She	ets	Statemer	nts of		
December 3	31 2003	& 2004	Income &	Expenditu	ures	At th
	, 2000	. 2001	December 31,	2003 &	2004	portf
						of 6.6 incre
			INCOME Contributions: Employers and employed persons	2004 \$46,681,397	2003 \$40,977,522	to str alloc:
			Total contributions	46,681,397	40,977,522	and r
			Other income:			
			Net investment income (Note 10)	20,466,248		
			Other income (Note 12)	1,029,470		
			Total other income	21,495,718	16,000,501	4
			Total income	68,177,115	56,978,023	2004
						and
			EXPENDITURES			2003 a
			Benefits:			2 0
			Short-term benefits branch	7.872.402	7.053.012	L a
			Long-term benefits branch	13,938,604	11,606,977	P P
			Employment injury benefits branch	2,963,438	3,651,133	μ
			Disablement and death benefits	1,675,140	1,635,163	ecember
			National health insurance benefits	4,474,585	4,640,865	D 22
ASSETS	2004	9009				<u>e</u>
ADDETD	2004	2003	Total benefits	30,924,169	28,587,150	Table ector,
Current assets:						E O
Cash and bank	\$ 6,538,288	\$ 4,846,818	Operating expenses:			ഗ
Short-term investments (Note 4)	75,321,461	15,972,642	Administration (Note 11)	13,588,241	13,082,022	~

Investments

At the end of the year 2004, the investment portfolio stood at \$258,142,351, a growth of 6.6% compared to 2003 (see Table 5). This increase of \$15,976,674 can be attributed to strong financial performance and investment allocations mainly in the banking, agriculture and real estate sectors.

 Mber 2003 and 2004
 2004
 %

 %
 Absolute
 %

 100.0
 258,142,351
 100.0

 33.5
 80,205,736
 31.1

 5.9
 71,032,020
 27.5

 36.1
 35,777,061
 13.9

 10.4
 32,789,428
 12.7

 5.0
 13,138,284
 5.1

 4.2
 12,951,572
 5.0

 3.6
 9,156,605
 3.5

 1.3
 3,050,167
 1.2

 0.0
 41,478
 0.0

,810, ,052,

itions

Source:

5,2 2,0 0,1 8,8 3,0

(BZ\$

Investment b

Belize:

242,165,67

Abs

SSETS	2004	2003
urrent assets:		
Cash and bank \$	6,538,288	\$ 4,846,818
Short-term investments (Note 4)	75,321,461	15,972,642
Investment income receivable (Note 5)	5,418,854	2,726,504
Accounts receivable and		
Prepayments (Note 6)	3,532,605	5,251,457
Advances to employees	1,143,902	948,941
Total current assets	91,955,110	29,746,362
ixed assets, net (Notes 2a and 3)	21,187,057	21,054,720
nvestments in associates (Note 7)	29,777,061	76,744,312
ong-term investments (Notes 2g and 8)	153,043,829	149,448,723
otal assets Please see Annual Report	295,963,057 <u>or complete fin</u> ancia	\$276,994,117 al <u>statements.</u>

45,279,381	42,36
\$22,897,734	\$14,61

Establishment (Note 13)

Total operating expenses

Financial

Please see Annual Report for complete audited financial statements

761,189

14,355,212

5,782

687,424

11,194

13,780,640


67,790

10,233

LIABILITIES AND RESERVES

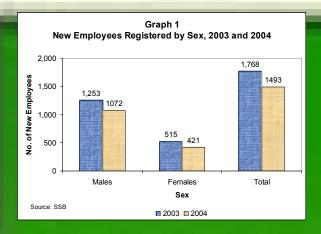
Current liabilities: Accounts payable & accruals (Note 9) \$	3,390),616	\$ 4,312,890	
Total current liabilities	3,390		v	the Social Security Board's
Deferred income (Note 2i)	18,99	Annu ^{1,749} tions	al <u>Report 200</u> for this peri	4 provides a review of opera- od. It is not intended to re-
Commitments and contingencies (Note 3	14) -			audited financial statements. Reports are available from our
				e and from the Public
Reserves:		Rela	tions Departn	nent in Belmopan.
Short-term benefits branch	15,60	03,418	21,789,770	-
Long-term benefits branch	198,7	79,927	179,055,731	
Employment injury benefits branch	44,69	92,309	40,469,427	

	Sector	Total	Housing	Banking	Utilities	Agriculture	Education	Real Estate	Tourism	Finance Instit	Others	
Social Bliss P P.O. Bo Belmoj Belize, www.s	arad ox 18 pan, 0 C.A.	e Cayo	Di	str	ric		2					



Registration

In 2004, 1,493 new employees registered, a decrease of 275 compared to 2003. The decrease in new employees for males and females was 14.4% and 18.3% respectively.



	Year			
Industry	2003	2004		
Total	1,982	1,617		
Agriculture, Forestry, Fishing	810	786		
Mining, Refining and Quarrying	8	4		
Manufacturing	138	104		
Electricity, Gas, Water and Sanitation	10	6		
Construction	121	94		
Wholesale and Retail Trade	0	152		
Hotels and Restaurants	0	120		
Transportation, Storage and Communication	515	63		
Financing, Real Estate and Banking Institutions	0	21		
Business Activities	0	1		
Government and Services	364	99		
Private Household	0	18		
Other Activities	0	148		
Not Adequately Classified	16	1		

Table '

*Please note that there was a total of 1,493 persons registered during the year, of which several of them worked in more than one industry within the year. Thus the grand total of 1,617 registered persons noted. Likewise, of the 1,768 new registrations in 2003, 214 persons worked in more than one industry.

	Year	
Industry	2003	2004
Total	1,325	740
Agriculture, Forestry, Hunting and Fishing	186	110
Vining, Refining & Quarrying	2	1
Manufacture	61	30
Electricity, Gas and Water	1	6
Construction	209	120
Commerce, Transport, Storage and Communication	491	261
Government & Services	375	212

Table 2

Contributions

The contributions collected grew by 13.9% from \$40.9 million in 2003 to \$46.7 million in 2004 (see Table 3). The increase contributions in the Cayo District was a consequence of the commencement of the centralized payment of government workers contributions. These contributions are paid through the SMART STREAM system in Belmopan.



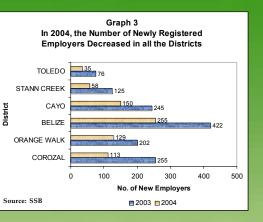
Benefit payments for the year totaled \$30.9 million, up from \$28.6 million in 2003, representing an increase of 8.0 percent(see Table 4). Of the total benefits paid, the Long-term Branch totaled \$13.9 million. This increase can be partly attributed to Non-Contributory Pension payments which increased by about 61% from 2003; and where a little over \$2.0 million was paid out as a part of the national poverty alleviation strategy. Short-term Branch benefits totaled \$7.9 million compared to \$7.1 million in 2003. The decrease in the Employment Injury Branch from the previous year is directly related to a reduction in injury payments of about \$0.7 million.

Table 4 Belize: Type of Benefit Payments by Year (BZ3)					
	Year				
Benefit	2003	2004			
Total	28,587,150	30,924,169			
Sidmess	3,965,648	4,335,613			
Maternity Allowance	2,095,264	2,441,044			
Materrity Grant	992,100	1,095,745			
Retirement	6,470,831	7,428,736			
Survivors	2,204,901	2,492,461			
Invalidity	1,025,637	1,312,902			
Funeral Grant (NC)	660,051	694,978			
lrjuy	3,074,379	2,389,478			
Disablement Grant	557,254	566,460			
Disablement Pension	1,057,320	1,101,597			
Death Benefit	577,843	573,543			
Funeral Grant (日)	19,500	7,500			
Non Contributory Pensions	1,245,557	2,009,527			
National Health Insurance	4,640,865	4,474,585			

Graph 2 Only Stann Creek and Toledo Districts Experienced an Increase in New Employees TOLEDO STANN CREEK District CAYO BELIZE ORANGE WALK COROZAL 400 500 600 0 100 200 300 700 No. of New Employees

2003 2004

Source: SSB



Saurce: SSB